CRA — Ceiling Round Adjustable Diffuser

Model: CRA

Adjustable Supply Air Pattern, from Horizontal to Vertical Projection.

Manual, or Automatic adjustment via a Thermal Power Pill.

The CRA diffuser is an adjustable supply air pattern diffuser that offers architecturally appealing styling with superior ceiling effect, over standard round ceiling diffusers, to offer excellent diffusion efficiency and flexibility. All of the diffusers in the CRA range have three cones to maintain a uniformity of appearance. In standard form the diffuser is manually adjustable to change the supply air pattern from horizontal for cooling to a vertical discharge for heating. The adjustment is made by turning the small centre cone to provide horizontal throw in the down position and vertical throw in the up position.

The radial supply air pattern and slim flange of the CRA means the diffuser achieves a better ceiling effect than standard round ceiling diffusers. This makes the diffuser suitable for variable air volume applications. The radial supply air pattern also means that the diffuser still delivers the air horizontally even when there is no ceiling present, making it ideal for use with exposed duct systems.

Model: CRA-T

The CRA can also be supplied with the ability to change the supply air pattern automatically. This is coded CRA-T. In this form the diffuser will throw air horizontally with a supply air temperature below 24°C and air with a temperature above 28°C will be thrown vertically. This is achieved with a thermal power pill. No wiring is required¹.

Installation

The CRA comes complete with an installation system, of spun aluminium construction, designed to provide a perfect finish irrespective of the ceiling design. Each size of diffuser has a complimentary mounting plate that has been designed to fix the diffuser in solid ceilings, suspended ceiling tiles and in the case where no ceiling is present, exposed duct arrangements.

Construction

CRA diffusers are constructed from aluminium spinnings supported by aluminium arms holding the screw thread adjustment mechanism.

Features

- · Compact flange for superior ceiling effect.
- Adjustable supply air pattern, for Horizontal, or Vertical projection.
- Installation mounting plate.
- Spun aluminium construction.
- Automatic thermal option.
- · Suitable for use with exposed duct installations.

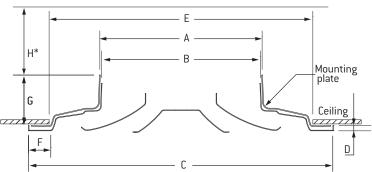
| CRA Size | Weight in Kg | | | | |
|----------|--------------|--|--|--|--|
| 200 | 1.1 | | | | |
| 250 | 1.25 | | | | |
| 300 | 1.8 | | | | |
| 350 | 2.15 | | | | |
| 400 | 2.8 | | | | |
| CRA-T | 8.0 Add | | | | |

Notes

- Thermal power pill on CRA-T versions extends 230mm above the assembly and suitable clearance is required.
- 2. Seismic restraints required, but not supplied.







| CRA | | | | | | | | |
|--------------------------|-----|-----|-----|----|-----|----|----|-----|
| Nominal Duct Size | A | В | С | D | E | F | G | H |
| 200 | 195 | 187 | 387 | 8 | 335 | 27 | 88 | 230 |
| 250 | 245 | 237 | 463 | 8 | 410 | 27 | 88 | 230 |
| 300 | 295 | 287 | 552 | 10 | 490 | 41 | 91 | 230 |
| 350 | 345 | 337 | 600 | 10 | 545 | 41 | 91 | 230 |
| 400 | 395 | 387 | 650 | 10 | 585 | 41 | 91 | 230 |

Performance Data – CRA

Model: CRA

| | Flow Rate (I/s) | 50 | 75 | 100 | 125 | 150 | 175 | 200 | 225 |
|-----------|------------------------|----------|------|------|------|------|------|----------|------|
| | Neck Velocity (m/s) | 1.84 | 2.76 | 3.68 | 4.60 | 5.52 | 6.44 | 7.36 | 8.28 |
| Nominal | Velocity Pressure (Pa) | 2 | 5 | 7 | 12 | 20 | 25 | 32 | 40 |
| Duct Size | Total Pressure (Pa) | 12 | 17 | 24 | 30 | 38 | 43 | 50 | 55 |
| 200mm | Throw (m) @ 0.75 m/s | 1 | 1.5 | 1.8 | 2.3 | 2.6 | 2.8 | 3 | 3.5 |
| Diameter | Throw (m) @ 0.50 m/s | 1 1.2 | 2 | 2.3 | 2.7 | 3 | 3.3 | 3 3.5 | 3.8 |
| | Throw (m) @ 0.25 m/s | 2 | 2.5 | 2.8 | 3.2 | 3.5 | 3.8 | 4.2 | 4.8 |
| | NC | 17 | 20 | 25 | 30 | 35 | 38 | 42 | 45 |
| | Flow Rate (I/s) | 100 | 125 | 150 | 175 | 200 | 225 | 250 | 275 |
| | Neck Velocity (m/s) | 2.29 | 2.86 | 3.43 | 4.00 | 4.57 | 5.15 | 5.72 | 6.29 |
| Nominal | Velocity Pressure (Pa) | 4 | 5 | 8 | 10 | 11 | 14 | 16 | 18 |
| Duct Size | Total Pressure (Pa) | 10 | 20 | 28 | 40 | 50 | 60 | 68 | 75 |
| 250mm | Throw (m) @ 0.75 m/s | 1.5 | 1.8 | 2.4 | 2.8 | 3.0 | 3.2 | 3.4 | 3.5 |
| Diameter | Throw (m) @ 0.50 m/s | 2.3 | 2.5 | 2.8 | 3.3 | 3.4 | 3.8 | 4.2 | 4.3 |
| | Throw (m) @ 0.25 m/s | 3.0 | 3.3 | 3.4 | 3.8 | 3.9 | 4.5 | 4.8 | 4.9 |
| | NC | 20 | 22 | 25 | 29 | 32 | 34 | 37 | 40 |
| | Flow Rate (I/s) | 150 | 175 | 200 | 225 | 250 | 300 | 325 | 350 |
| | Neck Velocity (m/s) | 2.34 | 2.73 | 3.11 | 3.50 | 3.89 | 4.67 | 5.06 | 5.4 |
| Nominal | Velocity Pressure (Pa) | 3 | 6 | 7 | 10 | 12 | 15 | 18 | 20 |
| Duct Size | Total Pressure (Pa) | 12 | 18 | 22 | 30 | 35 | 50 | 60 | 70 |
| 300mm | Throw (m) @ 0.75 m/s | 2.2 | 2.8 | 3.1 | 3.5 | 4.0 | 4.2 | 4.3 | 4.5 |
| Diameter | Throw (m) @ 0.50 m/s | 3.2 | 3.8 | 3.9 | 4.0 | 4.2 | 5.0 | 5.2 | 5.5 |
| Diameter | Throw (m) @ 0.25 m/s | 4.2 | 4.5 | 4.7 | 4.8 | 4.9 | 6.0 | 6.1 | 6.2 |
| | NC | 22 | 25 | 27 | 30 | 32 | 34 | 35 | 37 |
| | Flow Rate (I/s) | 200 | 225 | 250 | 275 | 300 | 325 | 350 | 37! |
| | Neck Velocity (m/s) | 2.26 | 2.54 | 2.82 | 3.10 | 3.39 | 3.67 | 3.95 | 4.2 |
| Nominal | Velocity Pressure (Pa) | 2 | 3 | 4 | 6 | 7 | 8 | 10 | 11 |
| Duct Size | Total Pressure (Pa) | 2 10 | 17 | 22 | 25 | 28 | 32 | 39 | 45 |
| 350mm | Throw (m) @ 0.75 m/s | 2.0 | 2.2 | 2.5 | 2.6 | 2.8 | 3.0 | 3.2 | 3.3 |
| Diameter | Throw (m) @ 0.50 m/s | 2.5 | 2.8 | 3.2 | 3.4 | 3.6 | 3.8 | 3.9 | 4.0 |
| | Throw (m) @ 0.25 m/s | 3.4 | 3.7 | 4.0 | 4.2 | 4.3 | 4.5 | 4.7 | 4.9 |
| | NC | 21 | 22 | 24 | 25 | 27 | 30 | 32 | 34 |
| ••••• | Flow Rate (I/s) | 275 | 300 | 325 | 350 | 375 | 400 | 425 | 450 |
| | Neck Velocity (m/s) | 2.35 | 2.56 | 2.78 | 2.99 | 3.21 | 3.42 | 3.63 | 3.8 |
| Nominal | Velocity Pressure (Pa) | 3 | 5 | 6 | 6.5 | 7 | 8 | 9 | 10 |
| Duct Size | Total Pressure (Pa) | 10 | 16 | 20 | 24 | 26 | 28 | 30 | 32 |
| 400mm | Throw (m) @ 0.75 m/s | 2.2 | 2.3 | 2.6 | 2.8 | 2.9 | 3.2 | 3.4 | 3.5 |
| Diameter | Throw (m) @ 0.50 m/s | 3.0 | 3.4 | 3.5 | 3.7 | 3.9 | 4.0 | 4.2 | 4.3 |
| Diametel | Throw (m) @ 0.25 m/s | 4.0 | 4.2 | 4.5 | 4.8 | 5.1 | 5.3 | 5.4 | 5.5 |
| | NC | 20 | 22 | 24 | 26 | 27 | 28 | 29 | 30 |

Notes on Performance Data

- 1. All pressures are in Pascals.
- 2. Minimum radii of diffusion are to a terminal velocity (Vt) of 0.75 m/s and maximum to 0.25 m/s. If diffuser is mounted on an exposed round duct, multiply radii of diffusions shown by 0.70.
- 3. The NC values are based on a room absorption of 8dB re 10^{-12} Watts.
- $4. \ For \ effect \ of \ dampering \ see \ page \ 12A, table \ 9.$

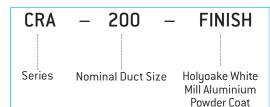
5. Performance data shown is for the diffuser with cones in the 'down' position for horizontal throw. Performance for the cones in the 'up' position for vertical downwards throw, can be approximated by the use of the following factors:

| Total Pressure | X 1.6 | | |
|--------------------|-------|--|--|
| Radii of Diffusion | X 0.9 | | |
| NC | + 5 | | |

ECO-A, ECO-M, CRA & CRP

Product Ordering Key and Suggested Specifications

Powder Coat



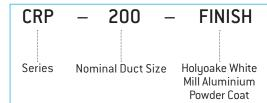
Circular Ceiling Diffusers shall be Holyoake Model CRA with compact flange and adjustable air pattern. Diffusers shall be manufactured from spun aluminium with threaded adjustable core mechanism. The air pattern shall be radial and adjustable from horizontal to vertical. Circular Ceiling Diffuser to be supplied with integral mounting system. Diffusers shall be finished in powdercoat and fitted with accessories and dampers where indicated. All shall be as manufactured by Holyoake.

CRA-T - 200 - FINISH

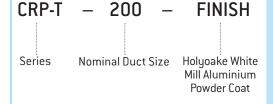
Series Nominal Duct Size Holyoake White Mill Aluminium

Circular Ceiling Diffusers shall be Holyoake Model CRA-T with compact flange and thermal core adjustment. Diffusers shall be of spun aluminium construction with Holyoake thermal power pill. With supply air temperatures below 24 degrees the supply air pattern is diffused horizontally. With supply air temperatures above 28 degrees the core is automatically lifted to produce a supply air pattern diffused vertically. Circular Ceiling Diffuser to be supplied with integral mounting system. Diffusers shall be finished in powdercoat and fitted with accessories and dampers where indicated.

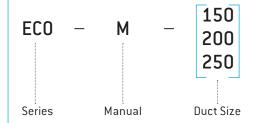
All shall be as manufactured by Holyoake.



Circular Ceiling Diffusers shall be Holyoake Model CRP with compact flange and adjustable supply air plaque. Diffusers shall be manufactured from spun aluminium with threaded adjustable plaque core. The air pattern shall be radial and adjustable from horizontal to vertical. Circular Ceiling Diffusers to be supplied with integral mounting system. Diffusers shall be finished in powdercoat and fitted with accessories and dampers where indicated. All shall be as manufactured by Holyoake.



Circular Ceiling Diffusers shall be Holyoake Model CRP-T with compact flange and thermal core adjustment. Diffusers shall be of spun aluminium construction with Holyoake thermal power pill. With supply air temperatures below 24 degrees the supply air pattern is diffused horizontally. With supply air temperatures above 28 degrees the core is automatically lifted to produce a supply air pattern diffused vertically. Circular Ceiling Diffuser to be supplied with integral mounting system. Diffusers shall be finished in powdercoat and fitted with accessories and dampers where indicated.

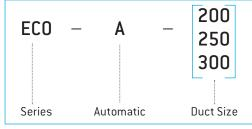


Ceiling diffusers shall be Holyoake Series ECO-M, manufactured from injection moulded tough U.V. stabilised and fire rated engineering polymer, in self coloured white as standard. Series ECO-M shall have the ability to regulate the airflow via an adjustable central cone.

A round and square face option is available.

All shall be as manufactured by Holyoake.

All shall be as manufactured by Holyoake.



Ceiling diffusers shall be Holyoake Series ECO-A, manufactured from injection moulded tough U.V. stabilised and fire rated engineering polymer, in self coloured white as standard. Series ECO-A shall have the ability to regulate the airflow via an adjustable central cone and automatically direct a portion of the airflow downwards, when supplying air above 30°C. All shall be as manufactured by Holyoake.



Ceiling diffusers shall be Holyoake Series ECO-R, manufactured from injection moulded tough U.V. stabilised and fire rated engineering polymer, in self coloured white as standard. The exhaust air can be regulated via an adjustable central cone.

All shall be as manufactured by Holyoake.